

Using Video Content - YuJa

Workshop 4, Digital Teaching Series

Aoife Reilly, Educational Technologist aoife.reilly1@ucd.ie

YuJa: Video Management Software















Accessible via each module.

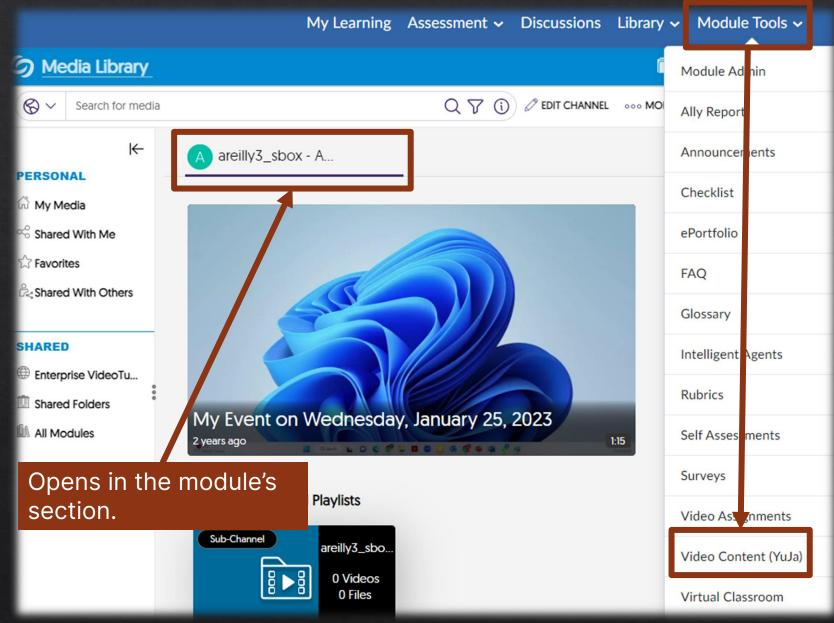
Upload video content to store, share edit and embed in Brightspace. Record lectures and presentations, which can then be stored long term. Link your Zoom account to import, store and share recordings.

Create interactive video quizzes. Automatically generates closed captions and transcripts.

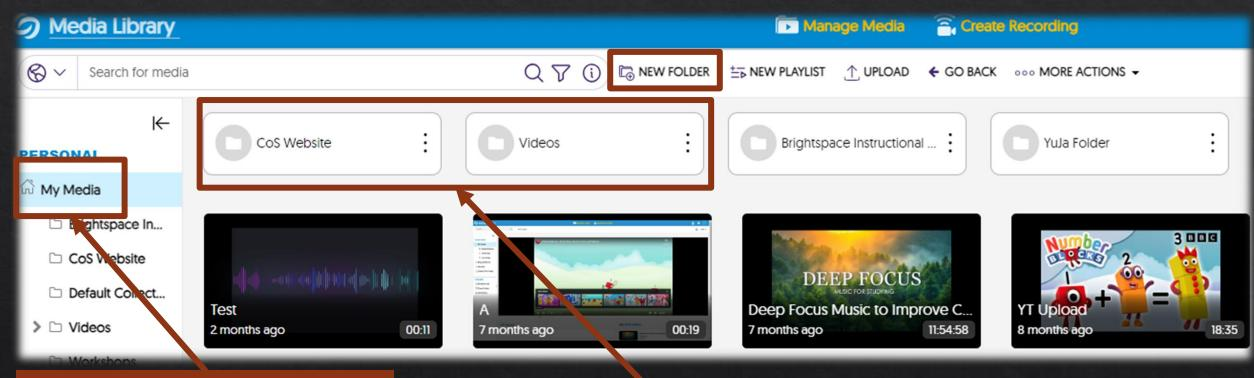




Accessing YuJa



My Media Section



Good practice to go to My Media: an overall storage section. Not associated with specific modules.

Create folders to store your content by module/topic.

Uploading Videos

D Me	dia Library					🕞 Man	age Media	🔒 Create	Recording
© ~	Search for medi	a		Q 7 ()	□→ NEW FOLDER	≟⇒ NEW PLAYLIST		🗲 GO BACK	000 MORE ACTIONS →
PERSON	IAL	CoS Website	:	Videos	:	Brightspa	ace Instructiona Media	a :	YuJa Folder
លិ My Me	edia			VIDEO	F	ם כ		∐NK	VR
						Drag	and Drop or rowse		
				Add Tags Actions:	ıblish Manage Capt	tions			Cancel

Editing Video Settings



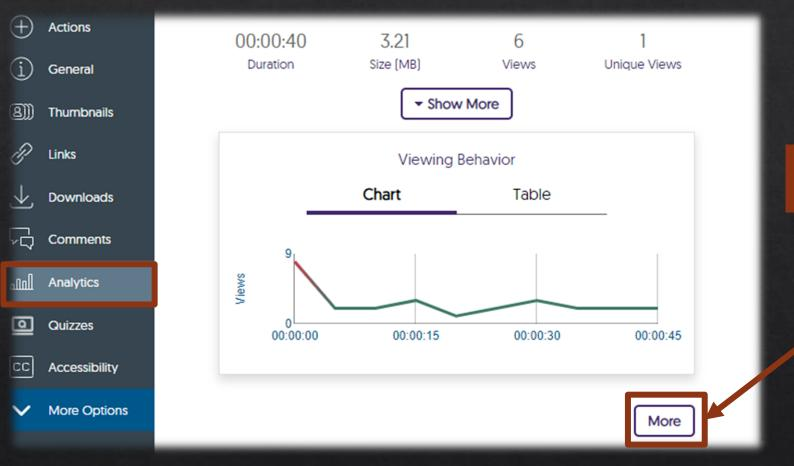
Hover your mouse over the video thumbnail to view options.

Clicking on More opens a new window with additional options & features.

	C Play from beginning
	🐨 Fourthant Frankticker
	Overview of the leadership topics and some parting words of advice !
	Week 10 I
+ Actions	Title
j) General	Adding sub-units_edited
	Description
3))) Thumbnails	
P Links	
. Downloads	Linked Documents
	Add Document
Comments	Tags
n Analytics	
Quizzes	Added By:
	Aoife Reilly
C Accessibility	Added On:
 More Options 	10 months ago [March 23, 2023 11:42 AM]
	Owner

Close Save General

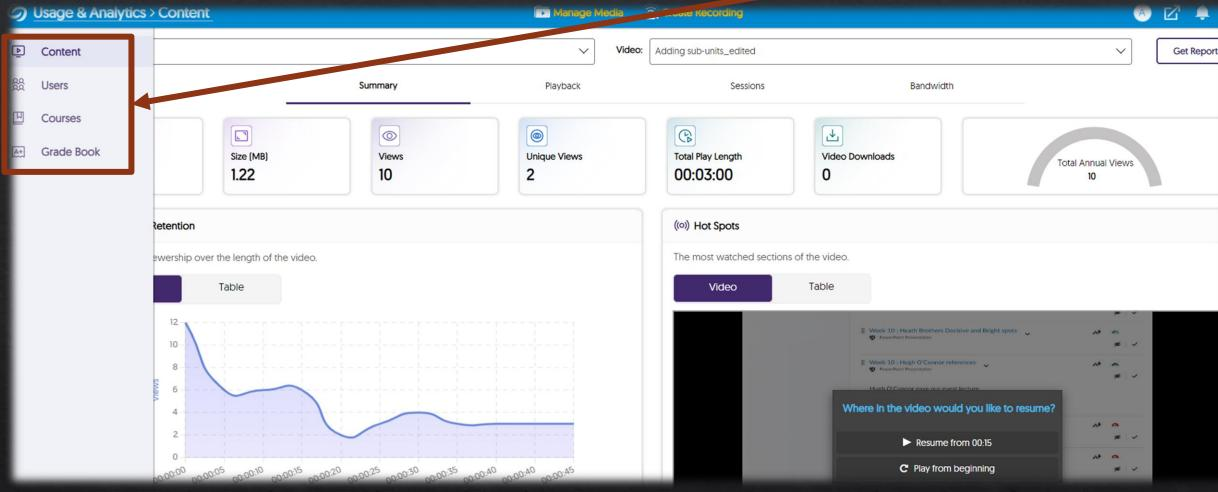
Analytics



The More button opens a new page with detailed analytics

Expanded Analytics

Hover your mouse over the toolbar on the left to view the menu.



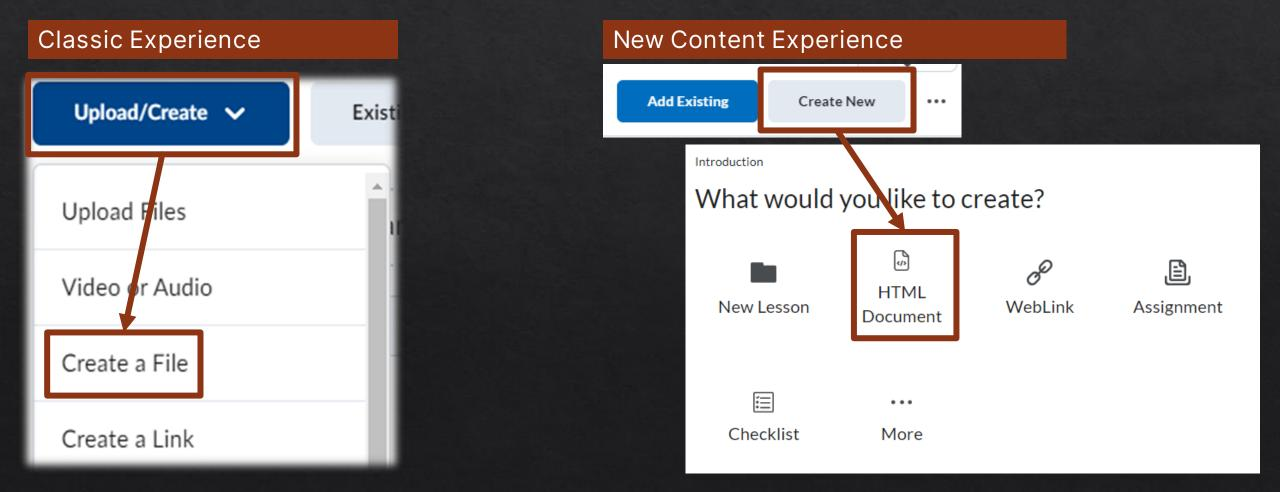
♦ Content shows interactions with videos: use dropdown to view stats for others.

Solution Users has information on individual students: select a course and then student name and Get report.

Add a YuJa Video to a Brightspace Module



Add a Video to Brightspace (Part I)



Add Video to Brightspace (Part II)

Select Insert Stuff.

Paragraph

$$\vee$$
 B
 U
 A_{\prime}
 \equiv
 \boxtimes
 \mathscr{O}
 \bigotimes
 \mathscr{O}
 \bigotimes
 \bigotimes

Click on YuJa Media Chooser.

Insert Stuff

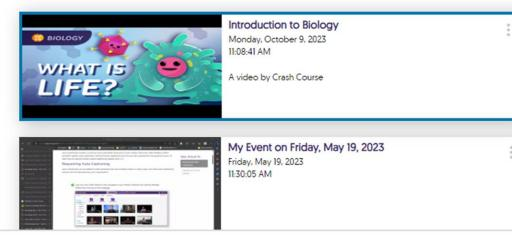
- My Computer
- 😨 🛛 YuJa Media Chooser
- Module Files

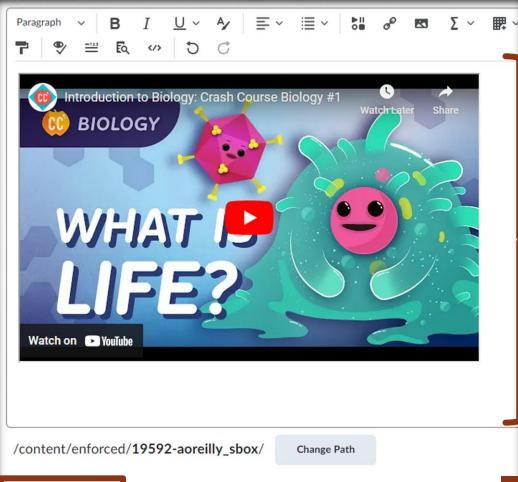
Select video(s) and then Insert Content.

Insert Stuff

YuJa Media Chooser

Select All





You can then add additional content to the page with the video: text, links etc.

Save and Close when finished.



Creating a Screen Cast Recording



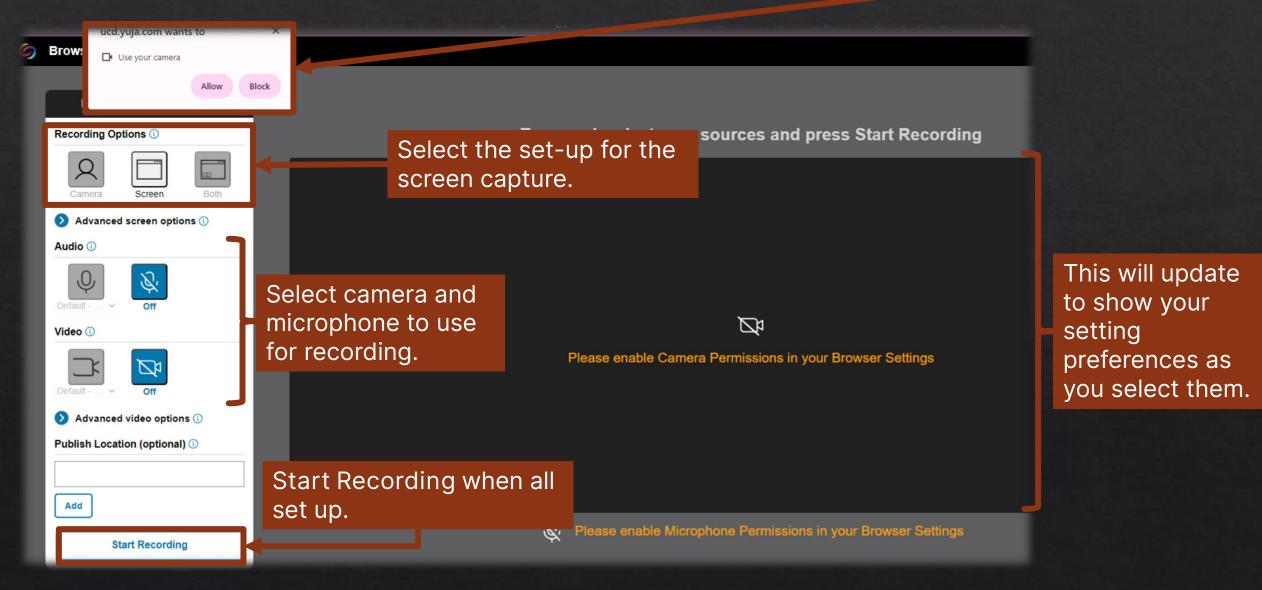
Create a Recording

Media Library	Create Recording		
Search for media	Q 🏹 (i) 🕞 NEW FOLDER 🗄 NEW PLAYLIST ↑ UPLOAD	← GO BACK 000 MORE ACTIONS ←	
PERSONAL Cos Website	Videos : Brightspace Instructiona	al : YuJa Folder :	
My Media			

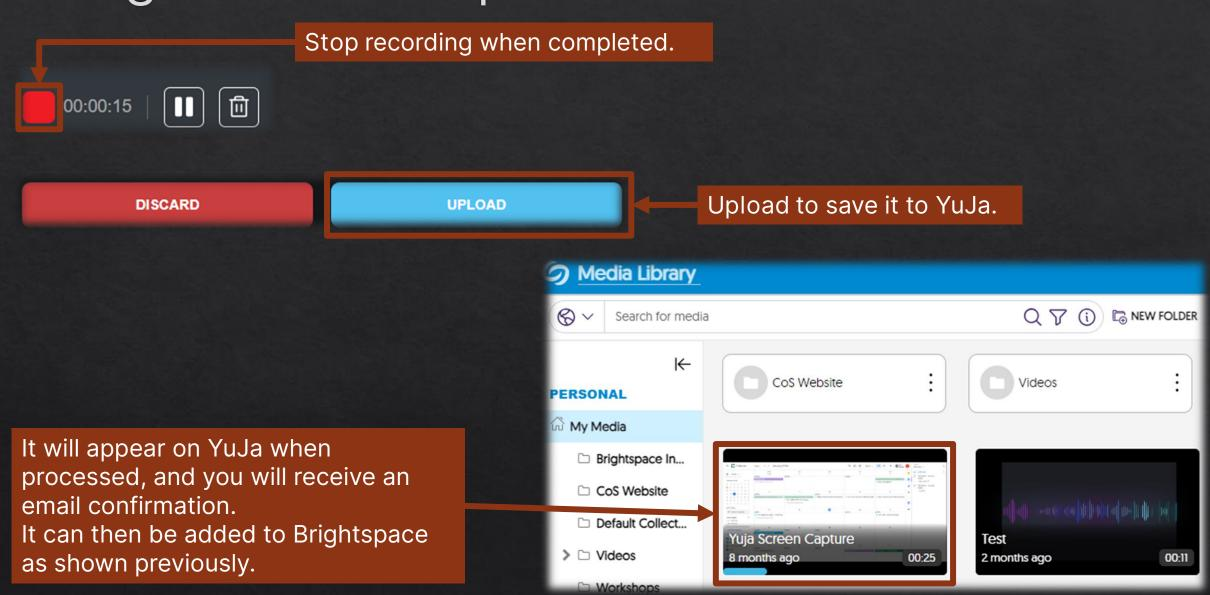
	Create Recording	X	
[Record with Browser Capture Studio	✓	Select Record with Browse Capture Studio from the dropdown and then add a Title for the screen capture
[START		

Settings for Screen Capture


Grant YuJa permission to your microphone and camera

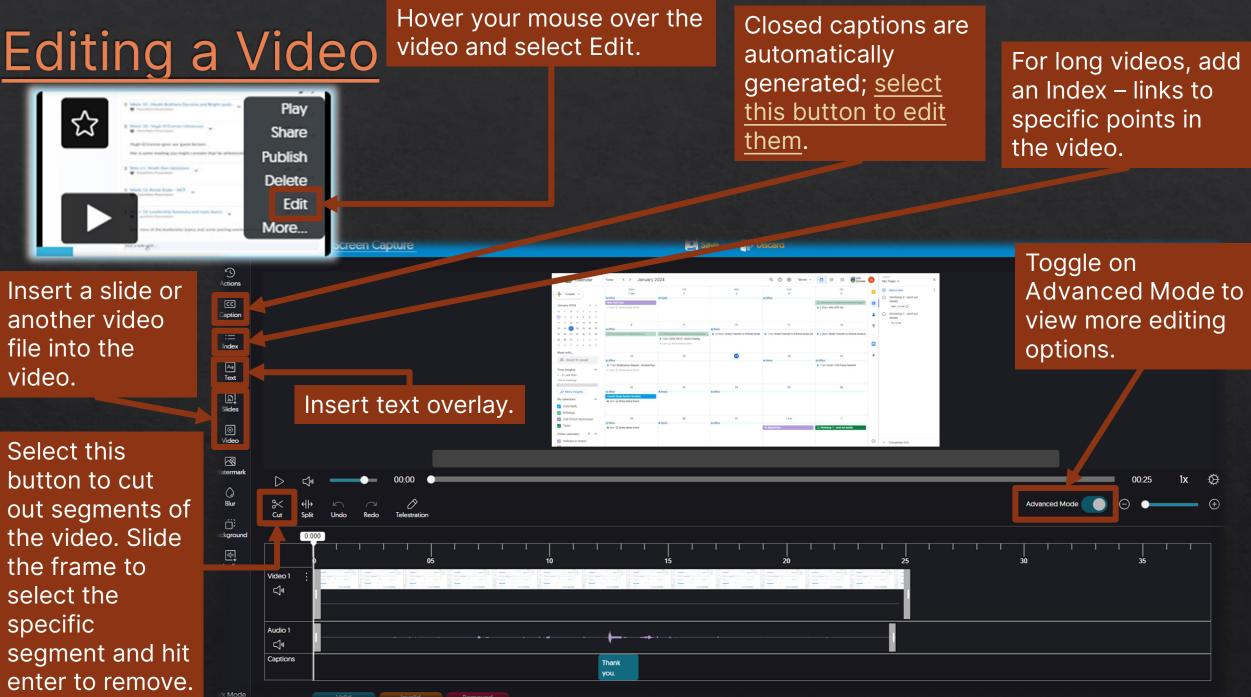


Saving a Screen Capture



Editing a Video







Saving an Edited Video

- Select Save when all editing is completed.
- Edited files save a new copy, so the original still exists.

Adding a YouTube Video



Reasons to Add YouTube Links to YuJa



Store all video links in one location.

Can review video analytics for student views.

Doesn't have ads.

Upload a YouTube Video

			🕞 Manage Media			
=	E NEW PLAYLIST	CO BACK				
				Add Media		,
		VIDEO	AUDIO		LINK	VR
				Drag and Drop or Browse	 YouTube Vimeo Web Link 	
		Add Tags Actions:	Publish Manage Captions			Cancel

Import YouTube Video

		Add Media		×	
VIDEO	FJ AUDIO	DOCUMENTS	LINK	VR	
Youtube Link	https://www.youtube	.com/watch?v=r9PeYPHdpNo		Select Yes to ac	cept that
Title				certain YuJa cap not be available.	babilities may
Description					
	Embed YouTube Lin mbed the direct link to this Y ot be available for this video	ouTube video into your Media Librar	y. Certain YuJa capabilities	No Yes	
Add Tags					
Actions: Publish	This will en button.	nable the Start Up	load	Start Upload	

Creating Video Quizzes



Creating Video Quizzes





Insert questions into any uploaded video, recording or YouTube video.

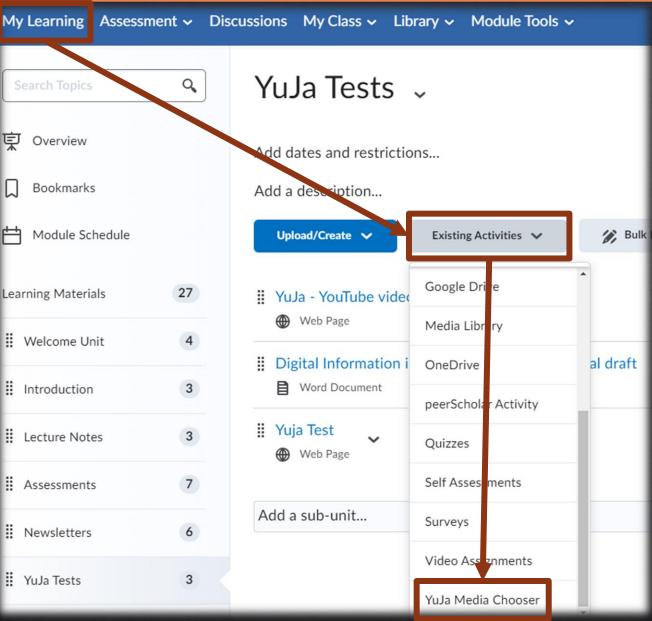
You have no quizzes associated with this item.

+ Create Video Quiz

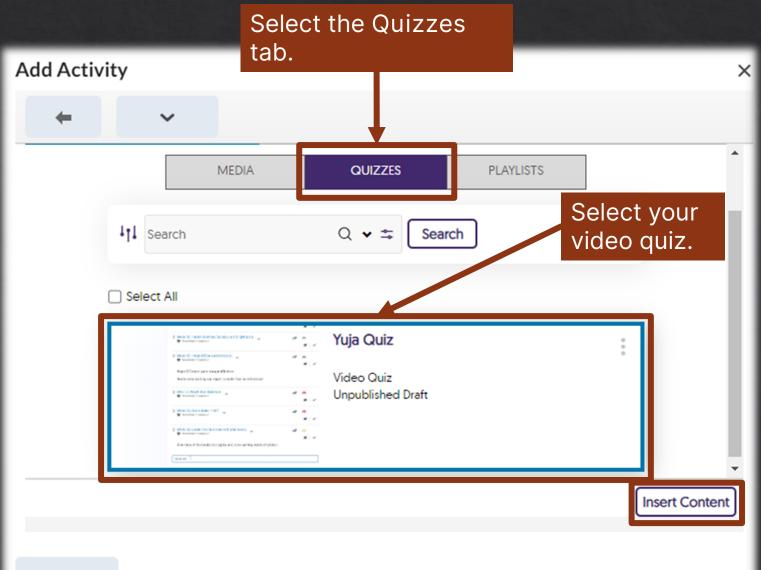
Create Playback Quiz

Use the Settings Adding Questions to the Video option to customise access and grading. Settings Preview Discard Post E Save Enter Quiz Name Play the video until Question List <u>م</u> you get to a spot you 0:04 - Is this a Yuja guiz guestion? would like to insert a 0:13 - Select the correct option. eath Brothers, Cialdini and Servant leadership question. 4 nt Presentation As you add questions, II Week 10 they will display in the Upload / Crea Question List. Add Question at 0:13 d update topics te a Multiple Choice Select Multiple Add Question and Week 10 : Heatl D PowerPoint Pres A/ Short Answer choose from a √S[×] True or False number of question Week 10 : Hugh D PowerPoint Pres 0 **Reflective Pause** <u>types</u>. ~ Decision Point CC 00:13 / 00:40 Moved Successfully \bigcirc Fill-In-The-Blank Add Question

Adding the Video Quiz to Brightspace (Part I)



Adding the Video Quiz to Brightspace (Part II)



This will create a grade item for your video quiz, and it will appear in the Grades section.

 Grades will populate as students complete the video quiz.

Importing Zoom Recordings to YuJa





Importing Zoom Recordings to YuJa

 Zoom recordings automatically delete 400 days after recording.

 YuJa videos delete 400 days after last watched.

Set up Automatic Import of Zoom Recordings

Manage Media 🔒 Create Reco	ording		🔿 🖸	<u>Z</u> 1		
ORE ACTIONS -	Select the profile and then My Acco	A Aoife Reilly Instructor aoife.reilly1@ucd.ie Q My Account (?) Support (*) Watch History				
	My Profile Configurations Watch History Recycle Bin				m integrated third-party video conferencing tools. Feams Enter email Enter verfication code uld like	Select

Add Zoom Account

X Video Conference Integrations								
Manage recording imports from integrated third-party video conferencing tools.								
Zoom Tea	Zoom Teams							
Linkage Email	aoife.reilly1@ucd.ie	Send Code						
Verification Code	66188414	Verify Code						

Add your email and request a verification code.
Complete verification process.

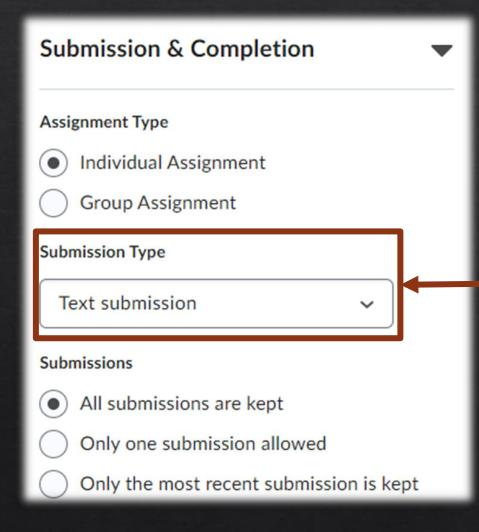
Configure Import Settings

Linkage Email	aoife.reilly1@ucd.ie		Send Code	
Verification Code	66188414		Verify Code	
Import Recordings Select which recordings you would imported to the Video Platform.	like		Select	Use this toggle to
Automatic Import Automatically imports recordings to Video Platform.	the	Ena	abled	turn on and off automatic import o future Zoom
Unlink Connector				recordings.
Prevent recordings from being impo into your account.	Use this button to sel specific recordings	ect	Unlink	
	currently on your Zoo account to import.	m		

Students using YuJa: Submitting Video Assignments



Setting up Assignment for Video Submission



As part of assignment settings, select Text Submission. Students will then submit their assignment through the <u>Brightspace editor</u>.

Students Submitting their Video Assignment

Students upload/record video on YuJa in the same way as described above.

